(ISSN: 2395 3853), Vol. 5 Issue 5 May 2019

# An approach for Malicious Spam Detection in Email with comparison of different classifiers

Amit Kumar Shukla<sup>1</sup>, Mr. Rishi Kushwaha<sup>2</sup>, Mr. Kailash Patidar<sup>3</sup> Research Scholar (CSE Department)<sup>1</sup>, SSSUTMS Schore Co-Guide (CSE Department)<sup>2</sup>, SSSUTMS Schore Guide (CSE Department)<sup>3</sup>, SSSUTMS Schore Shukla.amit.kr @gmail.com<sup>1</sup>

Abstract: - The expanding volume of spontaneous mass email (otherwise called spam) has created a requirement for solid against spam filters. Machine learning systems now days used to consequently filter the spam email in an exceptionally effective rate. In this paper we study the absolute most well-known machine learning strategies (Naïve Bayesian Classification, SVMs, Logistic Regression, R-Algorithm) and of their relevance to the issue of spam Email classification. Email filtering job relies upon record classification approach. While order records, pick the most astounding performing classifier is an essential advance. In this manner remove the best describe features, and also appropriately classifying internal messages are key issue. The preface of the outline is pondered within provisions of its accuracy. Delineations of the algorithms are introduced; alongside the differentiation of their execution appear on the Ling Spam corpus data set.

Keywords: SVM, E-mail, Naive Bayes, Classification, Spam.

### I. INTRODUCTION

As of late unplanned business/mass email or else called spam, turn into a most important difficulty over the web. Spam is exercise in futility, storage space and correspondence data transmission. The issue of spam email has been expanding for a considerable extent of time. In late insights, 40% of all messages are spam which around 15.4 billion email for every day and that cost web clients about \$355 million every year. Programmed email filtering is by all accounts the best technique for countering spam right now and a tight rivalry amongst spammers and spam-filtering strategies is removal on. Just quite a long while back the vast majority of the spam could be dependably managed by blocking messages originating from specific locations or filtering out messages with certain subject lines. Spammers started to utilize a few precarious techniques to conquer the filtering strategies like utilizing irregular sender addresses as well as attach arbitrary characters to the start or the finish of the message subject line [4].

Information assembles along with machine learning are the two universal methodologies utilized as an element of email filtering. In learning designing methodology an arrangement of guidelines must be determined by which messages are ordered as spam or ham. An arrangement of such standards ought to be made either by the client of the filter, or by some other specialist (e.g. the product organization that gives a specific administers based spam-filtering apparatus). By applying this technique, no encouraging outcome demonstrates on the grounds that the standards must be continually refreshed and kept up, which is an exercise in futility and it isn't advantageous for generally clients. Machine learning approach is more effective than information building approach; it doesn't require indicating any principles [4].

Rather, an arrangement of preparing tests, these examples is an arrangement of pre ordered email messages. A particular calculation is then used to take in the classification rules from these email messages. Machine learning approach has been generally examined and there are lots of algorithms can be utilized as a part of email filtering.

### II. MACHINE LEARNING IN E-MAIL CLASSIFICATION

Machine taking in field is a subfield from the expansive field of artificial intelligence, these plans to make machines ready to learn like human. Learning here means comprehended, observe and converse to data about some statistical phenomenon. In unsupervised learning one tries to reveal shrouded regularities (bunches) or to identify anomalies in the information like spam messages or system interruption. In email filtering errand a few features could be the pack of words or the subject line analysis. [7]

Thus, the contribution to email classification assignment can be seen as a two dimensional matrix, whose axes are the messages along with the features. Email classification assignments are frequently separated into a few sub-undertakings. To start with, Data accumulation and representation are for the most part issue particular (i.e. email messages), second, email feature choice and feature diminishment endeavor to decrease the dimensionality (i.e. the quantity of features) for the rest of the means of the task. At long last, the email classification period of the procedure finds the genuine mapping between training.

### 1. Naïve Bayes Classifeir:

During 1998 the Naïve Bayes classifier (figure 1) was planned for spam identification. Bayesian classifier is functioning on the dependent events along with the probability of an occurrence happening inside the future that can be detect from the earlier occurring of the similar event [9]. This technique can be used to categorize spam e-mails; words probabilities play the major rule at this time. If a few words happen often in spam but not within ham, then this incoming e-mail is possibly spammed. Naïve bayes classifier technique has happen to a really popular method during mail filtering software. Bayesian filter ought to be trained toward work efficiently. Every word has definite likelihood of occurring within spam or ham email inside its database. If the whole of words probability exceeds a confident limit, the filter will mark the email to moreover category. Now, only two category are necessary: spam or else ham. Approximately every one the statistic-based spam filters exercise Bayesian probability calculation toward join individual token's statistics to a general score [1], furthermore make filtering decision base lying on the score.

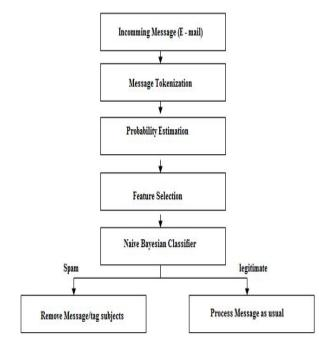


Figure 1: Naïve Bayes Classifier

The statistic we are commonly concerned for a symbol T is its spamminess (spam rating) [8], consider as follow:

$$S[T] = C Spam(T)$$

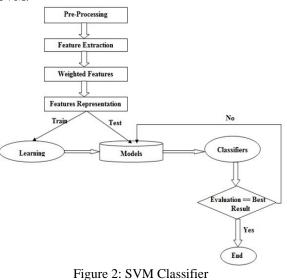
$$C Spam(T) + C Ham(T)$$

(ISSN: 2395 3853), Vol. 5 Issue 5 May 2019

Where CSpam(T) as well as CHam(T) are the amount of spam or else ham messages contain token T, correspondingly. To compute the likelihood for a message M among tokens  $\{T_1,...,T_N\}$ , one requests to merge the individual token's spamminess toward estimate the generally message spamminess.

### 2. Support Vector Machine

Electronic mail is an input revolution attractive place more than conservative communication systems appropriate to its convenient, fast, easy, along with economical, to utilize nature. A major block surrounded by electronic communications is the huge allocation of unwanted, risky emails known like spam emails. A key apprehension is the rising of appropriate filters that can adequately confine those emails as well as get elevated performance rate. Machine learning (ML) researchers contain developed many approaches within order to deal by this difficulty. Within the structure of machine learning, support vector machines (SVM) have ready a great part to the growth of spam email filtering. Base on Support Vector Machine, dissimilar method have been intended during text classification approaches (TC). A serious problem while by SVM is the choice of kernels as they explicitly affect the panel of emails in the value space [10]. Now figure 2; explain the spam filtering by SVM.



## **III. LITERATURE SURVEY**

There are some research works that apply machine learning techniques in email classification; showed that the navie Bayes email content classification could be adjusted for layer-3 preparing, without the requirement for reassembly. Recommendations on pre-identifying email parcels on spam control center boxes to support opportune spam detection at getting email servers were introduced.

W. El-Kharashi, and F. Gebali[9] They introduced equipment engineering of na<sup>--</sup>ive Bayes inference motor for spam control utilizing two class email classification. That can order more 117 million features for every second given a stream of probabilities as information sources. This work can be reached out to examine proactive spam taking care of plans on accepting email servers and spam throttling on network gateways.

Y. Tang, S. Krasser, Y. He, W. Yang, D. Alperovitch [10] proposed a framework that utilized the SVM for classification reason, such framework remove email sender conduct information in light of worldwide sending dispersion, investigate them and allot an estimation of trust to every IP address sending email message, the Experimental outcomes demonstrate that the SVM classifier is viable, precise and substantially speedier than the Random Forests (RF) Classifier.

Yoo, S., Yang, Y., Lin, F., and Moon [11] created personalized email prioritization (PEP) strategy that uniquely center around investigation of individual informal communities to catch client gatherings and to acquire rich features that speak to the social parts from the perspective of specific client, and also they built up a regulated classification structure for modeling individual needs finished email messages, and for anticipating significance levels for new messages.

Guzella, Mota-Santos , J.Q. Uch, and W.M. Caminhas[13], an immune-enlivened representation, named innate along with adaptive artificial immune system (IA-AIS) as well as associated to the issue of identifiable evidence of spontaneous mass email messages (SPAM). It coordinates substances similar to macrophages, B and T lymphocytes, modeling both the innate and the adaptive immune systems. An execution of the calculation was fit for distinguishing over 99% of genuine or SPAM messages specifically parameter designs. It was contrasted with an improved variant of the naive Bayes classifier, which have been accomplished to a great degree high right classification rates. It has been reasoned that IA-AIS has a more noteworthy capacity to distinguish SPAM messages, despite the fact that the recognizable proof of honest to goodness messages isn't as high as that of the executed naive Bayes classifier.

Webb et al.'s [14], web spam with how to apply email spam detection techniques to identify spam web pages. Alike to the way to deal with identify spam in emails, web pages are examine for specific features that may categorize them as spam pages, for example, utilizing

### (ISSN: 2395 3853), Vol. 5 Issue 5 May 2019

keywords stuffing, unrelated famous words, etc. [12] represents one more instance of web or else connect spam research paper. Open networks, Blogs, news or else even e-commerce websites these days permit users to concern their comments or else feedback. Spammers utilize such capability to post spam messages among those posts. Therefore spam detection techniques must be additionally used to permit programmed detection of such posts.

Sculley and Wachman [15] examine too calculations, for example, VSM for email, web, and blogs and web and connection spam recognition. The substance of the email or else the web page is analyzed by disparate regular language processing methodology, for example, NGram, Bags of words, etc. The effect of an exchange parameter in VSM is evaluate utilizing divergent setting value intended for such parameter.

Zhou et al. [16] spam-based categorization scheme of three category. In adding to exemplary spam and not spam category, a third uncertain category is provide to extra flexibility to the prediction calculation. Undecided emails ought to be re-examined and collect more data to be capable then to pundit whether they are spam or else not. Xie et al. [17] attempt to whole up features that can recognize Botnets or spam intermediary that are used to toss a huge number of spam emails. Creators take a gander at network interrelated behaviors that can most likely identify such spam intermediary. [16][17] Evaluate apply uneven set on spam recognition with unique rule execution scheme to get the best coordinating one. UCI Spam base is use in the investigational examine (machine learning repository or repository). Ozcaglar[18]. Unlike papers discussed the utilizing of special calculations and likewise apply the calculations in special places between email senders alongside receivers.

Carmona-Cejudo et al.'s [19], real time email category as well as introduce GNUs mail open source use designed for email file classification. The application be developed to parse emails from unique email clients alongside perform several information mining investigation with WIKA information mining instrument. In email database categorization is likewise base lying on the time of email messages.

Sanjay Kalamdhad et al. the database of our reviews search engine; bigger the search database will increase the reliability of the system. Phrase extraction patterns are pivotal to implement as there is plausibility of useless phrases, we expect more specific feeling oriented phrases could be identified from classification for enhancing performance.

### **IV. PROPOSED WORK**

In this work we have indicated how classification calculations take a shot at informational index. We had taken is ling spam corpus which is very huge informational collection and it comprises of different sends and these sends are classified into prepare emails and test emails are explain through in given figure 3.

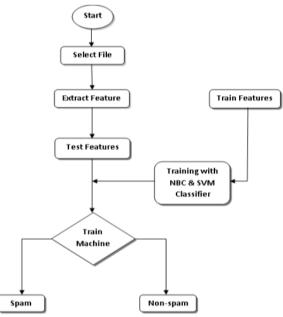


Figure 4: Proposed method for classification via NBC & SVM

In this segment we will first talk about how ling spam corpus workings within steps.

### A. Classification on Ling Spam corpus

Here we will compare the classification calculation based on disarray network and accuracy. These classification calculations have been applied on the dataset ling-spam which for the most part comprises of huge number of sends for training and for testing purpose. At the same time we in introduced one more approach that combine the classification calculation whose accuracy could conceivably be more than the previous one, it depends on the dataset and what type of value it contains. The steps involved amid this process are as per the following:

- [1] Initial step is to organize the data
- [2] Dictionary will be shaped for every word
- [3] Feature extraction i.e. single of the nearly all significant process
- [4] Training the classifier

**1. Initial step is to organize the data:** In this process we have part the downloaded information into training set and test set. Here we have taken ling corpus

### (ISSN: 2395 3853), Vol. 5 Issue 5 May 2019

informational collection which for the most part contains 702 training emails and 260 test sends means we have aggregate of around 962 sends.

- a) Elimination of stop words Stop words similar to "the""and", "of", etc are extremely basic in all single English sentence as well as are not extremely meaningful inside deciding spam or else legitimate position, so these words have been detached starting from the emails.
- b) Lemmatization It is the procedure of compilation together the dissimilar inflected type of a word so they can be analyze as a particular item. For example, "include", "includes," and "included" would all be represented as "include". The context of the sentence is likewise preserved in lemmatization as opposed to stemming (another trendy expression in text mining which does not consider meaning of the sentence).

**2. Dictionary will be shaped for every word:** It can be seen that the primary line of the mail is subject and the third line contains the body of the email. We will just perform text investigation on the content to detect the spam sends. As an initial step, we need to create a lexicon of words and their frequency. For this job, training set of 700 send is exploit. This python work generate the lexicon designed for you. Once the lexicon is created we can include only a few lines of code written below to the above capacity to remove non-words about which we talked in step 1. I have likewise removed foolish single characters in the word reference which are irrelevant here.

3. Feature extraction process: Once the lexicon is arranged; we can obtain word count up vector (our feature now) of 3000 dimensions intended for every email of training set. All word check vector hold the frequency of 3000 words within the training file. Of course you might have guessed at this position a huge portion of them resolve be zero. Let us get an instance, assume we have 500 words within our lexicon. All word check vector enclose the frequency of 500 lexicon words within the training file. Assume text inside training case was "Get the work done, work done" then it will be prearranged as [0,0,0,0,0,..... .0,0,2,0,0,0,... ... ,0,0,1,0,0,... 0,0,1,0,0,... ... 2,0,0,0,0,0]. Here, everyone the word tallies are located at 296th, 359th, 415th, 495th catalog of 500 length word tally vector in addition to the rest are zero. 4. Training the classifiers: I have trained 5 models here namely Logistic Regression, Naive Bayes classifier, Random forest, Support Vector Machines (SVM) and ensemble technique. Logistic regression is

one of the mainly well-known machines learning calculation for twice classification. This is because it is a simple calculation that performs very well on a wide range of problems. It takes real-valued sources of info and makes a prediction with regards to the likelihood of the information belonging to the default class. Naive Bayes classifier is a conservative with extremely well known method intended for document classification problem. It is a supervised probabilistic classifier base lying on Bayes theorem accommodating independence among each match of features. We can force the decision trees to be different by restricting the features (pushes) that the greedy calculation can evaluate at each split moment that creating the tree. This is called the Random Forest calculation. SVMs are supervised paired classifiers which are very effective when you have higher number of features. The objective of SVM is to separate some subset of training information from rest called the support vectors (limit of separating hyperplane). The decision capacity of SVM model that predicts the class of the test information is based on support vectors and makes use of a kernel trap. The last one is ensemble method which means consolidating more than one method.

Once the classifiers are trained, we can check the performance of the models on test-set. We remove word include vector intended for all mail test-set as well as predict its class (ham or else spam) through the NB classifier, Logistic regression, SVM model, Random forest, and ensemble method.

### **B.** Algorithm and its flow chart

Here, we explain the algorithm and its flow chart (figure 4) for data set classification is as follow:

**1. Training Set:** The training set comprises of a collection samples used as a reference for testing process. For instance, in email categorization the training sets are predefined ham along with spam messages. These training sets undergo a preprocessing procedure before applying method. In document classification, Documents are represented as an element of the vocabulary terms. Therefore, the model illustration is a d x n matrix wherever d correspond to the figure of vocabulary words as well as n to the figure of documents.

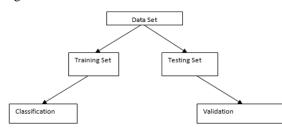


Figure 4: Data-Set Classification

### (ISSN: 2395 3853), Vol. 5 Issue 5 May 2019

**2. Testing Set:** After Finding the PCA premise and projection matrices of each class, approaching messages are tested utilizing Document Reconstruction. The objective of document reconstruction is to allot the new message to the correct.

**3. Classification:** Email filtering assignment depends on document classification approach. When characterizing documents, picking the best performing classifier is an elementary step. Consequently extracting the best characterizing features, and correctly arranging approaching messages are key issues. The performance of the system is calculated within the terms of its accuracy.

**4. Validation:** Data set classified in set particular set initial one is training set and second one is testing set. After that this classification, training informational collection further to proceed for again classification and testing informational index is likewise further to proceed validation to validate the informational index.

### **C. Checking Performance**

Test-set include 130 spam emails as well as 130 nonspam emails. If you have approach so far, you will discover below result. I have exposed the confusion matrix of the test-set intended for together the models. The diagonal parts represent the accurately known (true identification) mails where as non-diagonal element represents incorrect classification (false identification) of mails.

Algorithm:

- [1] Download the dataset commencing website or else from inherent library.
- [2] Preprocess the data set by preprocessing method
- [3] Subsequent to preprocessing relate a variety of machine learning classification algorithm similar to naïve bayes, logistic regression, random forest and SVM lying on the preprocess dataset.
- [4] Work out the accuracy of the classification technique.
- [5] Evaluate every one of the classification technique.

### Algorithm

1. Initialize :

train\_dir = 'train-mails'

- 2. dictionary = make\_Dictionary(train\_dir)
- 3. Compute train\_matrix:
- train\_matrix = extract\_features(train\_dir)
  4. Calling all the classifiers:

model1 = LinearSVC()

model2 = MultinomialNB()

model4= LogisticRegression()

model5= RandomForestClassifier() 5. Now test dir = 'test-mails' 6. Computing the accuracy of all the classifiers 'Accuracy Score: metrics.accuracy\_score (test\_labels( Ham, Spam), result) **Print 'Accuracy Score** 7. Define the function make\_Dictionary emails = listdir(train\_dir) *(a)* all words=[] **(b)** (c) with open(mail) as m: for i, line in enumerate(m): *if* (i == 2): words = line.split() all words += words 8. Describe the purpose extract features *(a)* files = listdir(mail\_dir) **(b)** features matrix np.zeros((len(files),3000)) docID = 0;(*c*) for fil in files: (*d*) with open(fil) as fi: for i,line in enumerate(fi): *if i == 2:* words = line.split()

### V. RESULT ANALYSIS AND ITS PARAMETERS METRICS USED

This chapter presents the results and its parameters which use of this investigation. The series of steps and every one of the computations with it will be showed in this chapter, in both parallel and sequential evaluation. The best four models for evaluations are likewise presented here.

### A. Naive Bayes for the malignant spam identification in email

In 1998 the Naïve Bayes classifier was proposed for spam acknowledgment. Bayesian classifier is chipping away at the reliant occasions and the likelihood of an occasion happening later on that can be distinguished from the past happening of a similar occasion. This strategy can be utilized to order spam messages; words probabilities play the fundamental manage here. In the event that a few words happen regularly in spam however not in ham, at that point this approaching email is most likely spam. Naive bayes classifier system has turned into an extremely well known strategy in mail filtering programming. Bayesian filter ought to be prepared to work adequately. Each word has certain likelihood of happening in spam or ham email in its database. In the event that the aggregate of words probabilities surpasses a specific farthest point, the filter will check the email to either classification. Here, just two classes are fundamental: spam or ham. All the measurement based spam filters utilize

### Bayesian likelihood estimation to join singular token's insights to a general score [6], and settle on filtering choice in brightness of the score. The measurement we are for the most part intrigued for a token T is its spamminess (spam rating) [5], computed as takes after:

(ISSN: 2395 3853), Vol. 5 Issue 5 May 2019

 $\mathbf{S[T]} = \frac{\text{CSpam}(T)}{\text{CSpam}(T) + \text{CHam}(T)}$ 

Where CSpam(T) and also CHam(T) are the quantity of spam or else ham messages contain token T, correspondingly. To analyze the likelihood intended for a message M by tokens {T1,.....,TN}, one needs to link the entity token's spamminess to estimation of the in general message spamminess. An easy method to fabricate classifications is to analyze the result of individual token's spamminess alongside compare it among the result of individual token's hamminess. The message is measured spam if the overall spamminess item S[M] is better than the hamminess item H[M]. The exceeding description is used amid the accompanying calculation [5]:

### Stage 1. Training

=

Parse each email devoted lying on its essential tokens Create a probability for every token W  $S[W] = C_{spam}(W) / (C_{ham}(W) + C_{spam}(W))$ Stock up spamminess rate to a database.

### **Stage 2. Filtering**

For all message M

While (M not end) do

Scan message proposed for the consequently token Ti

Query the database proposed for spamminess S(Ti)

> Estimation put up message probabilities S[M] plus H[M]

Calculate the overall message filtering signal through: I[M] = f(S[M], H[M])

f be a filter dependent function, n such as

$$I[M] = \frac{I + S[M] - H[M]}{2}$$

Here, we have use classification algorithms available within particular library. Initially, we will estimate the confusion matrix subsequent that we will calculate the accuracy during by function metrics. accuracy\_score; firstly we will demonstrate the output of Ling Spam Dataset which is specified here:

According to Naive Bayes

[9 121]]

Accuracy Score: 96.1538461538%

### **B.** Support Vector Machine

In this area we review the order technique Support Vector Machine (SVM) created by [4]. Likewise, we demonstrate the principle systems for feature choice with SVMs.

Certain training focuses  $x_i \in R_n$ ,  $I \in \{1,...,m\}$  and additionally binary label  $y \in R_m$ ,  $yi \in \{-1, +1\}$ , SVM offer the most favorable hyper plane  $f(x) = wT \cdot x + b$ that intend to divide the training instance through maximize the edge, which is corresponding to minimize the rule of coefficients w [4]. A set of relaxed variables  $\xi$  is too introduced intended for every training vector, consider a consequence parameter C, which help to manage the quantity of misclassification. In support of a non-linear classifier, the result will be specified inside a shape of a Kernel machine, wherever training data are guide to the advanced dimensional space H through the function x  $\rightarrow \phi(x) \in H$ . The mapping is execute through a kernel function  $K(x, y) = \phi(x) \cdot \phi(y)$  which describe an internal item in H [2]. The ideal hyper plane is therefore the one among maximal space (in H) to the nearby image  $\varphi(xi)$  beginning the training data. The double plan of SVM intended for binary classification can be declared as takes after:

Max 
$$\sum_{i=1}^{m} a_i - \frac{1}{2} \sum_{i,s=1}^{m} a_i a_s \ y_i y_s \operatorname{K}(\mathbf{x}_i, \mathbf{x}_s)$$
(1)
  
 $\alpha$  Subject to  $\sum_{i=1}^{m} a_i y_{i=0}$ 

From a variety of accessible kernel functions, polynomial, the linear, along with the Gaussian kernel are select in various applications:

1. Polynomial root:  $K(x_i, x_s) = (x_i \cdot x_s + 1)^d$ , wherever  $d \in N$  is the quantify of the polynomial.

2. Linear root:  $K(x_i, x_s) = x_i \cdot x_s$ .

3. Gaussian root:  $K(x_i, x_s) = exp(-\frac{||xi-xs||^2}{2\pi^2})$ ),

wherever  $\rho > 0$  is the constraint compute the dimension of the kernel.

The preference of the mainly outstanding kernel function is still an issue of research [3,2]. Empirically, most excellent classification presentation is frequently realized through the Gaussian root [3].

We will demonstrate the output of Ling Spam Dataset which is given below:

According to SVM

[[126 4]

[ 6124]]

Accuracy Score: 96.1538461538%

### C. Logistic regression

Logistic regression is a factual method used to demonstrate if a binary response variable Y is dependent on one or more independent variables X =(X1...Xn). It is an apparatus for building a model in circumstances where there is a two-level categorical response variable, rather than a numerical response variable, where multiple linear regressions would be more appropriate. Like multiple regression, logistic

### (ISSN: 2395 3853), Vol. 5 Issue 5 May 2019

regression is a type of GLM3 with the difference being the categorical response variable. The outcome of a GLM is generally denoted by Yi, where I stands for observation number I. Yi will denote if an email is spam or not; (Yi = 1) for spam, and (Yi = 0) for nonspam. The independent variables X will take on the accompanying structure; xij denotes the value for variable j for observation number I. The outcome Yi takes on value (Yi = 1) with likelihood  $\pi i$  and (Yi = 0) with likelihood  $(1 - \pi i)$ .

The logistic regression model associations the probability of an email life form spam ( $\pi$ i) toward the prediction variables (x1i;... ...; xij) through a framework very like that of multiple regression. Since the response is binary, we need to locate a suitable change in order to make the regression model work. A characteristic change for  $\pi i$  is the logistic change:

$$\ln \frac{\pi i}{(1-\pi i)}$$

(1)

The logistic regression model is specified by:  $\ln \frac{\pi i}{(1-\pi i)} =$ 

$$\alpha + \beta_1 x_{i1} + \beta_2 x_{i2} + \ldots + \beta_j x_{ij} \tag{2}$$

Note that because the probability of an email individual spam ( $\pi_i$ ) is a numeral between zero as well as one, the  $\log(\frac{\pi i}{(1-\pi i)})$  can take on a few real number:

$$0 \leq \pi_i \leq 1 = -\infty < ln \frac{\pi i}{(1 - \pi i)} < +\infty$$

The relation among  $P(Y_i = 1)$  is obtain through solving 2 for  $\pi_i$ . We obtain:

$$P(Y = 1 || X = x) = \pi_i = \frac{\exp(\alpha + \beta 1xi1 + \beta 2xi2 + \dots + \beta jxij)}{\exp(1 + \alpha + \beta 1xi1 + \beta 2xi2 + \dots + \beta jxij)}$$
(3)

 $logit(\pi_i) =$ 

 $=\frac{\exp(\alpha+\beta xj)}{\alpha+\beta xj}$  $1 + \exp(\alpha + \beta x)$ 

Equation 3 is the logisic regression form that will be utilize all through this paper. We describ

be the odds as  

$$\Omega = \frac{\pi i}{1 - \pi i}$$
(4)

Where the odds is the likelihood of the outcome spam divided with the likelihood of the outcome no spam. By taking the logarithm on the two sides we get equation 2. The logistic regression coefficient corresponds to the change in the long odds, for each variable respectively. The exponentiated types of the coefficients correspond to the odds proportion. We will illustrate the output of Ling Spam Dataset which is given below:

According to logistic regression [126 4]

[1 129]

Accuracy Score: 98.0769230769%

### **D. Random Forests Algorithm:**

The Random forest is Meta learners which comprise of frequent entity trees. Every tree votes lying on a generally classification intended for the given set of data as well as the random forest calculation choose the entity classification through the nearly all votes. Every decision tree is worked beginning from a random subset of the training dataset; utilize what is called replacement, during performing this testing. That is, some entities will be included more than once in the sample, and others won't appear by any means. In building all decision tree, a model based lying on a special random subset of the training dataset as well as a random subset of the existing variables is used to decide how most excellent to partition the dataset at each node. Each decision tree is worked to its most extreme size, with no pruning performed. Together, the resulting decision tree models of the Random forest represent the last ensemble model where each decision tree votes for the result and the greater part wins. As indicated by Random forest

[124 6]

[6 124]

Accuracy Score: 95.3846153846%

### **E.** Comparison of Classifiers

Support Vector Machine, Naïve Bayes, Logistic Regression and Random Forest classifier were implemented and compared to each other in terms of accuracy score.

The results are shown in the following table.

Table 1: Comparisons of previous and present result on given data set

Method	Base Methods	Proposed Methods Data Set (Ling- Spam Corpus)
SVM	91 %	96.15 %
Naive Bayes	92 %	96.15 %
Logistic Regression	-	98.07 %
Random Forest	-	95.0%

Comparative study of based methods to be used in previous paper and proposed methods in given table 1.

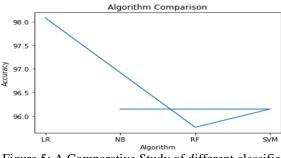


Figure 5: A Comparative Study of different classifier on ling\_spam\_corpus Dataset

### (ISSN: 2395 3853), Vol. 5 Issue 5 May 2019

Accurate classification results for every classification methods lying on ling\_spam\_corpus Dataset as well as comparisons to all other with accuracy are shown within Figure 5.

### VI. CONCLUSIONS

In this paper we review some of the most prominent machine learning methods and of their relevance to the problem of spam e-mail classification. Descriptions of the calculations are presented, and the correlation of their performance on the Ling corpus Spam Dataset is presented, the experiment demonstrating a very encouraging results specially in the calculations that isn't well known in the commercial e-mail filtering packages, spam recall percentage in the five methods has the accuracy values, while in term of accuracy we can find that the Naïve bayes and SVM methods and Logistic Regression methods has a very fulfilling performance amongst the other technique, more research should be done to rise the performance of the Naïve bayes either through hybrid system or else by decide the feature dependence issue within the naïve bayes classifier, otherwise hybrid the Immune through harsh sets. At long last hybrid systems appear to be the most efficient approach to generate a successful antispam filter these days.

### **VII. FUTURE SCOPE**

However, this segment has made efforts towards taking care of the problem of Spam E-mail utilizing legislative, behavioral and technological measures, the arrangement proposed are not complete arrangements. The problem of Spam E-mail and Anti-Spam arrangement is game of feline and mouse since, every day Spammer will come up with new techniques of sending Spam E-sends. This work has given the potential direction for classification of the Spam Esends.

The future efforts would be extended towards:

- a) Achieving accurate classification, with zero percent (0%) misclassification of Ham E-mail as Spam and Spam E-mail as Ham.
- b) The efforts would be applied to square Phishing E-sends, which carries the phishing attacks and now-days which is more matter of concern.
- c) Also, the work can be extended to keep away the Denial of Service attack (DoS) which has now, emerged in Distributed design called as Distributed Denial of Service Attack (DDoS).

### REFERENCES

[1] Issam dagher, Rima Antoun," Ham- Spam Filtering Using DIFFERENT PCA SCENARIOS", 2016 IEEE International Conference on Computational Science and Engineering, IEEE International Conference on Embedded and Ubiquitous Computing, and International Symposium on Distributed Computing and Applications to Business, Engineering and Science

[2] Sch"olkopf, B., Smola, A.J.: Learning with Kernels. MIT Press, Cambridge (2002)

[3] Ali, S., Smith-Miles, K.A.: A meta-learning approach to automatic kernel selection for support vector machines. Neurocomputing 20(1-3), 173–186 (2006).

[4] Spam (electronic), http://en.wikipedia.org/wiki/Spam\_%28electronic%2 9

[1] Vapnik, V.: Statistical Learning Theory. John Wiley and Sons (1998).

[5] Li, K. and Zhong, Z., "Fast statistical spam filter by approximate classifications", In Proceedings of the Joint international Conference on Measurement and Modeling of Computer Systems. Saint Malo, France, 2006.

[6] D. Heckerman and M. P. Wellman, "Bayesian networks," no. 3, March 1995, pp. 27–30.

[7] S. Whittaker, V. Bellotti and P. Moody, "Introduction to this special issue on revisiting and reinventing e-mail", Human-Computer Interaction, 20(1), 1-9, 2005.

[8] E-mail spam, <u>http://en.wikipedia.org/wiki/E-mail spam</u>

[9] M. N. Marsono, M. W. El-Kharashi, and F. Gebali, "Binary LNS-based naïve Bayes inference engine for spam control: Noise analysis and FPGA synthesis", IET Computers & Digital Techniques, 2008.

[10] Yuchun Tang, Sven Krasser, Yuanchen He, Weilai Yang, Dmitri Alperovitch "Support Vector Machines and Random Forests Modeling for Spam Senders Behavior Analysis" IEEE GLOBECOM, 2008.

[11] Yoo, S., Yang, Y., Lin, F., and Moon, I. "Mining social networks for personalized email prioritization". In Proceedings of the 15th ACM SIGKDD (ISSN: 2395 3853), Vol. 5 Issue 5 May 2019

international Conference on Knowledge Discovery and Data Mining (Paris, France), June 28 - July 01, 2009.

[12] Mishne, G., Carmel, D., Lempel, R., Blocking blog spam with language model disagreement. In Proc. 1st AIRWeb, Chiba, Japan.

[13] Guzella, T. S. and Caminhas, W. M. "A review of machine learning approaches to Spam

filtering." Expert Syst. Appl., 2009.

[14] Steve Webb, James Caverlee, Calton Pu, 2006. Introducing the Webb Spam Corpus: using Email spam to identify web spam automatically, CEAS.

[15] Sculley, D., Gabriel M. Wachman, 2007. Relaxed online VSMs for spam filtering, SIGIR 2007 Proceedings.

[16] Bing Zhou, Yiyu Yao, Jigang Luo, 2010. A threeway decision approach to email spam filtering. Canadian Conference on AI, pp. 28–39.

[17] Mengjun Xie, Heng Yin, Haining Wang, 2006. An effective defense against email spam laundering, CCS'06, October 30–November 3,Alexandria, Virginia, USA.

[18] Cagri Ozcaglar, 2008. Classification of email messages into topics using latent dirichlet allocation, Master thesis, Rensselaer Polytechnic Institute Troy, New York.

[19] Carmona-Cejudo, Jose' M., Baena-Garcı'a, Manuel, Morales Bueno, Rafael, Gama, Joa<sup>°</sup> o, Bifet, Albert, 2011. Using GNUsmail to compare data stream mining methods for on-line email classification. J. Mach. Learn. Res. Proc. Track 17, 12–18.

[20] Sanjay Kalamdhad, Shivendra Dubey, Mukesh Dixit, "Feature Based Sentiment Analysis of Product Reviews using Modified PMI-IR method", International Journal of Computer Trends and Technology (IJCTT) – Volume 34 Number 2 - April 2016.